WILTSHIRE COUNCIL

WILTSHIRE LOCAL PENSION BOARD 13th July 2023

KEY FINANCIAL CONTROLS REPORT

Purpose of the Report

1. The purpose of this report is to highlight the significant issues in relation to the Fund's key financial controls.

Background

2. Officers in the investments and accounting team have been reporting on various key accounting measures for some time and have developed a program of planned improvements to various processes and controls. The purpose of this report is so that the Committee and Local Pension Board can easily review key areas and monitor progress against planned improvements.

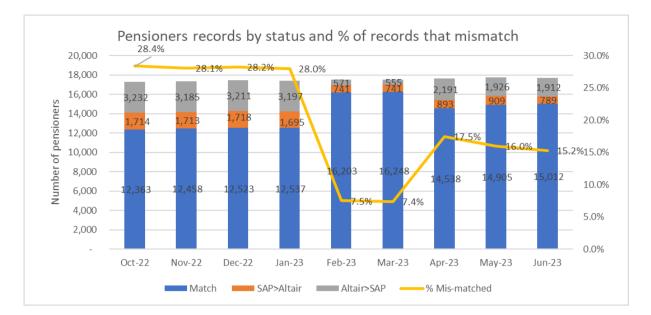
Key Considerations for the Committee / Risk Assessment / Financial Implications

Accounts and Annual Report

- 3. Final sign off for the full Wiltshire Council Accounts for 2019/20, 2020/21 and 2021/22 continues to be delayed, the Pension fund accounts form a part of the full Council accounts and the delay, which is due to an issue within the Wiltshire Council figures, has meant the pension fund accounts have not received their final audit opinion for inclusion in the annual report. Officers have responded to all requests by the external auditors for information for all years of accounts. To ensure we comply with The Pensions Regulator (TPR) requirement to publish the report, they are available on the website for all years.
- 4. Work is completed on the accounts for 2022/23 and we await the arrival of the auditors in September.

Payroll reconciliations

5. Work to reconcile and correct discrepancies between the Altair pension admin system and SAP payroll records continues. The reconciliation compares the annual pension payable on each system and quantifies the number of cases and value of discrepancies. The following graph shows the extent of the variances between the two systems. The reconciliation classifies anything >£1 per annum as a variance. There can be multiple reasons for the discrepancies which can range from a fundamental incorrect payment to data mismatch problems. Therefore the gross value of SAP>Altair or SAP<Altair figure represents the extent of the mismatch. Because all of these issues require resolution for the fund to move to a single integrated payroll it is relevant to report all such discrepancies.



6. The reconciliation data shows a significant improvement in February, this is as a result of work to bulk correct cases <£5pm different. The overall mismatch by cases reduced to 7.5%. However following the application of the pension increase in April 2023 this has created an increase in the mismatch between the systems. The reconciliation has identified this issue and work is underway to understand the cause and to correct the differences.</p>

Integrated Systems

- 7. Project Evolve is ongoing within Wiltshire Council, this will deliver a replacement to the existing SAP payroll and accounting software. The pension team are members of implementation working groups, officers are working with the payroll and Evolve implementation teams to transfer existing pensioners to the new payroll system.
- 8. Officers have commenced work with Heywoods, who provide the Altair system, to implement integrated payments. This will provide a new process for making all one-off payments to pensioners, e.g. lump sums, without the need to run reports and send separate information to the council accounts payable team. Initial training and testing of the system is underway. Following implementation of the new Evolve payroll a plan will be prepared to transfer pensioners onto the new integrated payroll within Altair. Any new payment system will only go live following extensive review and establishment of clear procedures, and final sign off to proceed from the Head of Wiltshire Pension Fund and the Treasurer to the Fund.

Quarterly Financial Performance Dashboard

	Wiltshire Pension Fund - Key Financial Controls Dashboard									
Control Area	RAG May-23	Items reviewed under this control area	Comments on Performance	Ongoing Actions						
1. Employer Contributions		Timely and accurate payment of employer contributions each month.	See summary performance table for full details. Almost all employers paying on time and with the correct rate.	Work ongoing to improve reconciliation process to i-connect submissions						
2. Payroll		Monthly payroll sign off process checking starters and leavers plus reconciliation of Altair to Payroll	New reconciliation process being used to monitor discrepancies between the pension admin system and payroll, reported on within this paper.	Outsourced provider working to resolve discrepancies above £5p/m						
3. Cashflow, banking and capital calls		Maximum and minimum cash balances, private markets capital calls and distributions and treasury performance.	See summary performance table for full details. All capital calls met on time.	Issue with a single approval required by the banking provider for large payments has increased the risk to making timely payments.						
4. Balance Sheet Reconciliations		All balance sheet control codes are reviewed for accuracy and outstanding issues.	All control codes have been reviewed and checked, no unexplained balances.	None						
5. Altair Checks		Check between the ledger and pension admin system (altair) that any transactions, such as payments or receipts match the admin system.	All reconciliations have been undertaken discrepancies have reduced following active engagement with the Admin team to review old cases.	None						
6. Financial Budget Reporting		Review of year to date and forecast operating budget performance, or any unusual monthly movements on the overall fund account.	Budget agreed for 23/24	Work to forecast following Q1 is planned in.						
No material concerns Minor issues Major issues										

9. The following table provides further details for performance dashboard item 1. Employer contributions.

Quarter	Payroll		Paid contribution	ons £000's		Average la overdue con total d	tributions	Number of employers payments status			
Quarter	Month	Total Payment	On Time Payment	Late Payment		Days Late Recd	Days Overdue	On time Late		Not Received	
Q1	Apr-22	8,109	5,256	2,853	54.3%	36.9	-	161	19	-	
Q1	May-22	7,732	4,723	3,003	63.6%	7.9	-	160	20	-	
Q1	Jun-22	7,815	7,794	22	0.3%	18.9	-	170	10	-	
Q2	Jul-22	7,835	6,993	66	0.9%	5.8	-	172	6	-	
Q2	Aug-22	7,519	7,265	254	3.5%	16.1	-	167	10	-	
Q2	Sep-22	7,536	7,522	14	0.2%	8.1	-	166	14	-	
Q3	Oct-22	7,814	7,004	811	11.6%	8.8	-	171	8	-	
Q3	Nov-22	9,207	9,182	25	0.3%	9.5	-	168	12	-	
Q3	Dec-22	9,814	9,807	7	0.1%	1.0	-	177	3	-	
Q4	Jan-23	7,989	7,273	715	9.8%	9.0	-	167	13	-	
Q4	Feb-23	9,130	8,377	754	9.0%	1.4	-	172	8	-	
Q4	Mar-23	8,835	8,830	5	0.1%	8.5	-	172	8	-	
Total	Q1	23,657	17,773	5,878	33.1%	21.2	-	491	49	-	
Total	Q2	22,891	21,780	334	1.5%	10.0	-	505	30	-	
Total	Q3	26,834	25,992	842	3.2%	6.4	-	516	23	-	
Total	Q4	25,954	24,480	1,474	6.0%	6.3	-	511	29	-	

Quartar	Payroll		Paid contrib	outions £00	0's	Average la overdue con total d	Number of employers payments status			
Quarter		Total Payment	On Time Payment	Late Payment	Late Payment %	Days Late Recd	Days Overdue	On time Late		Not Received
Q1	Apr-23	35,337	34,464	873	21.4%	6.6	-	168	7	-
Q1	May-23	7,998	6,263	1,735	27.7%	3.9	10.0	165	8	2

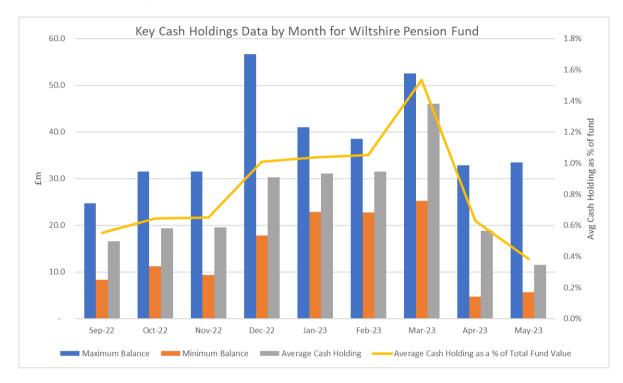
- 10. For the financial year 22/23 all contributions have been received. There can be variances between the monthly values received depending on the timing of any secondary deficit payments made by employers and the timing of backdated pay awards.
- 11. The majority of the late payments are received within a day or two of the deadline and all employers who have not paid are contacted immediately after the deadline day to remind them to pay. Persistently late payments or employers where we have problems are escalated to the employer engagement and training officer for resolution.

12. The following table provides further details for performance dashboard item 3. Cashflow, banking and capital calls. This table sets out the actual cashflow movements for 2022/23 and forecast for the year ahead. In April 23 the fund received a large prepayment of employer contributions from Wiltshire Council.

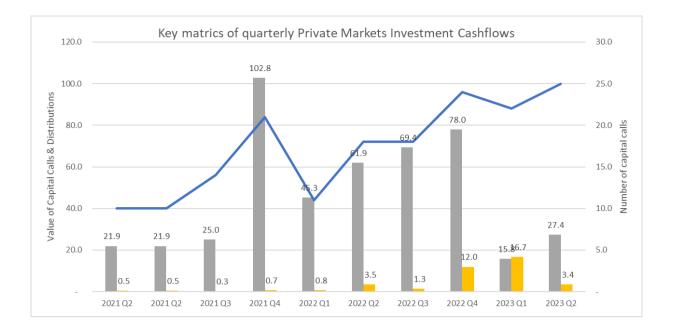
	Summary Cashflow statement for Wiltshire Pension Fund													
		Actual	Actual	Actual	Actual	Actual	Actual							
	£m equivalent	Apr-22	May-22	Jun-22	Jul-22	Aug-22	Sep-22	2 Oct-22	2 Nov-22	Dec-22	Jan-23	Feb-23	Mar-23	2022/23
	Opening Cash Balance	28.7	19.0	25.9	22.4	10.1	. 12.0) 16.9	31.5	18.0	22.9	29.1	. 30.6	28.7
Operating	Income	39.9	6.9	11.6	8.8	8.7	9.2	. 8.9	9.3	10.4	11.1	9.6	11.1	145.5
Operating	Expenditure	(9.5)	(10.9)	(9.1)	(11.4)	(10.0)	(10.1)	(9.7)) (10.3)	(13.5)	(9.6)	(10.6)	(10.1)	(125.0)
Investing	Private Market - Capital Investment	(40.1)	(5.8)	(15.9)	(43.8)	(21.2)	(4.4)	(6.3)) (22.5)	(49.2)	(9.0)	(4.4)	(2.4)	(225.1)
Investing	Private Market - Capital Distribution	0.0	3.5	0.0	0.0	1.3	0.0) 1.6	5 0.0	10.3	0.0	0.7	16.0	33.5
Investing	Listed Market - Capital Withdrawal	0.0	13.3	10.0	34.0	23.0	10.0	20.0) 10.0	47.0	10.0	10.0	0.0	187.2
Investing	Listed Market - Capital Investment	0.0	0.0	0.0	0.0	0.0	0.0	0.0	0.0	0.0	0.0	0.0	(20.0)	(20.0)
Investing	Other	0.0	(0.0)	(0.0)	0.1	0.0	0.2	(0.0)	0.1	(0.1)	3.8	(3.8)	0.1	0.3
	Closing Cash Balance	19.0	25.9	22.4	10.1	12.0	16.9	31.5	5 18.0	22.9	29.1	30.6	25.3	24.9
Maximum Ba	lance	35.2	25.9	31.8	51.4	28.1	24.8	31.5	5 31.5	56.7	41.0	38.5	52.6	
Minimum Ba	lance	18.6	12.6	22.4	9.7	10.2	8.4	11.2	9.3	17.8	22.9	22.8	44.0	
Average Cash	n Holding	28.1	19.2	26.6	25.6	17.0	16.5	i 19.4	19.5	30.3	31.1	31.6	46.7	
Average Cash Holding as a % of Total Fund Value		0.9%	0.6%	0.8%	0.8%	0.5%	0.5%	0.6%	0.6%	0.9%	1.0%	1.0%	1.5%	
Number of capital calls		6	6	6	7	8	3	5	5 8	11	. 9	5	8	82
Number of lis	Number of listed market withdrawals		1	1	1	2	1	. 1	L 1	. 2	1	1	. 0	12
					-	-				-		-	-	

	Summary Cashflow statement for Wiltshire Pension Fund													
		Actual	Forecast	Forecast	Forecast	Forecast	Forecast	Forecast	Forecast	Forecast	Forecast	Forecast	Forecast	
	£m equivalent	Apr-23	May-23	3 Jun-23	Jul-23	Aug-23	Sep-23	B Oct-2	3 Nov-2	3 Dec-23	3 Jan-24	Feb-24	4 Mar-24	2023/24
	Opening Cash Balance	25.3	32.8	3 7.6	7.8	5.9) 5.7	6.0) 6.	0 6.0) 6.3	6.3	6.3	25.3
Operating	Income	38.2	9.6	5 9.6	8.8	8.8	8.8	8 8.8	8 8.8	8 8.8	3 8.8	8.8	8.8	136.5
Operating	Expenditure	(11.7)	(11.9) (12.3)	(10.5)	(11.1)) (10.5)) (10.8) (10.8) (10.5) (10.8)	(10.8)) (10.5)	(132.0)
Investing	Private Market - Capital Investment	(11.7)	(3.7) (12.1)	0.0	(16.0)) (16.0)) (16.0) (16.0) (16.0)) (16.0)	(16.0)) (16.0)	(155.1)
Investing	Private Market - Capital Distribution	0.8	2.6	5 0.0	0.0	4.2	2 4.2	2 4.2	2 4.2	2 4.2	2 4.2	4.2	2 4.2	36.8
Investing	Listed Market - Capital Withdrawal	2.3	3.0	0.8	0.0	13.8	3 13.8	3 13.5	3 13.3	8 13.8	3 13.8	13.8	3 13.8	123.5
Investing	Listed Market - Capital Investment	(11.0)	(25.0) 0.0	0.0	0.0	0.0) 0.0	0.0	0.0	0.0	0.0	0.0	(36.0)
Investing	Other	0.7	0.0) 6.9	(0.1)	0.0) (0.0)	0.0) 0.0	0 (0.0)) 0.0	0.0) (0.0)	7.6
	Closing Cash Balance	32.8	7.6	5 7.8	5.9	5.7	7 6.0) 6.) 6.0	0 6.3	3 6.3	6.3	3 6.6	(1.0)
	Maximum Balance	32.8	33.5	5 15.7	12.9	14.5	5 14.8	3 14.3	B 14.9	9 15.1	l 15.1	. 15.2	2 15.4	
Minimum Balance		4.8	5.6	5 4.2	5.4	5.7	7 5.9) 6.	0 6.0	0 6.2	2 6.3	6.3	6.6	
Average Cash Holding		18.9	11.5	5 8.4	8.0	8.7	9.4	i 9. :	1 8.3	8 9.6	5 9.2	9.2	2 9.9	
Average Cash Holding as a % of Total Fund Value		0.6%	0.4%	6.3%	0.3%	0.3%	0.3 %	6 0.3 %	6 0.3%	6 0.3%	6 0.3%	0.3%	6 0.3 %	
	Number of capital calls	10	7	7 8	0	C) () () (0 () () 0) 0	25

- 13. The operational cashflow is managed on a daily basis by the Wiltshire Council team, this covers all cash not held by the funds custodian or investment managers. This cash forms a part of the overall cash reported in the tables above. The pension fund officers work closely with this team to ensure sufficient liquidity is always available. The council team provide an annual report on the service provided, which is included as an appendix to this report for reference.
- 14. The new SALAMI (strategic allocation to liquid asset-matching investments) portfolio has allowed the fund to reduce the amount of cash it holds to meet capital calls, this can be seen from the lower average balances from April 2023, it has also improved operational efficiency in meeting call notices.



15. Cashflow activity for private markets capital calls have continued to be met as commitments made to Brunel Cycle 2 portfolios (Private Debt, Private Equity, Infrastructure & Secured Income) are called and the fund commitments to affordable housing. Q1 and Q2 of 2023 included a high number of low value capital calls mainly for the funds private equity portfolios.



Planned improvements and key items to monitor

16. The team has been making improvements to accounting processes in several areas. A summary of planned improvements, current issues and progress to date, is shown below:

Improvement / Issue	Last RAYG* rating	Current RAYG* rating	Comments
Integrated systems			New plans are now being worked on to implement an integrated payroll and a one-off payments system within Altair. The payroll will be set-up, tested etc. and then pensioners would transfer to the new Evolve system and be moved to the Altair payroll in batches when the reconciliation work is complete and the payroll team have capacity. One-off payments is in the process of being implemented. New payroll manager has started to enable these new processes.
Evolve			Implementation of the SAP financial system is now planned for November 2023. The fund will continue to have access to a functional finance system and payroll until the new system is established. The pension is represented on key implementation working groups. The new system is in development to meet the Council and pension fund needs.
Wiltshire Council – Wiltshire Pension Fund SLA charge			LPB Action Point – SLA Recharge The Council have provided a new fee for 23/24 based on a reasonable methodology for all key items, these costs have been included in the agreed budget for the year. Officers are chasing for a formal SLA document to support all the charges, to be drafted by the council.
	Significant Not started		

Improvement / Issue	Last RAYG* rating	Current RAYG* rating	Comments
	Work has		
	commenced		
	Significant	t progress	
	made		
	Complete	d/situation	
	under con	trol	

Environmental Impacts of the Proposals

17. There is no known environmental impact of this report.

Safeguarding Considerations/Public Health Implications/Equalities Impact

18. There are no known implications at this time.

Proposals

19. The Committee is asked to use this report to monitor progress against resolving the issues which have been identified, and the progress made to develop accounting and control improvements.

Report Author: Chris Moore, Pension Fund Accounting and Investments Team Lead

Unpublished documents relied upon in the production of this report: NONE

Appendix 1: Wiltshire Council Treasury report